



Trojan Ethical Fund (Ireland)

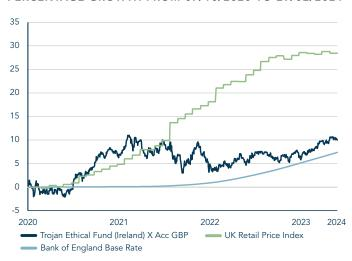
Marketing Communication All data as at 29 February 2024

The investment objective of the Trojan Ethical Fund (Ireland) is to provide capital growth (net of fees), ahead of inflation (UK Retail Price Index), over the longer term (5 to 7 years). Its investment policy is to invest across a broad range of asset classes. Whilst asset allocation will vary, in general, the investment universe will comprise high-quality, developed market equities, developed market government bonds, gold related investments, cash and money market instruments (such as treasury bills). The portfolio will be constructed with input from both top-down analysis (looking at an economy as a whole) and bottom-up analysis (study of individual securities). The Fund will invest in accordance with the parameters of its Ethical Exclusion Criteria.

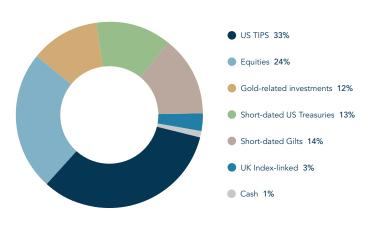
PRICES

FUND SIZE £15m

PERCENTAGE GROWTH FROM 07/10/2020 TO 29/02/2024



ASSET ALLOCATION



Source: Factset. Asset Allocation is subject to change

Total Return to 29 February 2024	07/10/20 Since Launch	28/02/21 3 year	28/02/23 1 year	31/08/23 6 months
Trojan Ethical Fund (Ireland) X Acc GBP	+10.0%	+12.1%	+5.1%	+2.8%
Trojan Ethical Fund (Ireland) X Acc USD ¹	+10.8%	+12.9%	+5.3%	+2.8%
Trojan Ethical Fund (Ireland) X Acc EUR ¹	+5.0%	+7.3%	+3.5%	+2.0%
Bank of England Base Rate	+7.4%	+7.3%	+5.0%	+2.6%
UK Retail Price Index	+28.4%	+27.7%	+3.7%	+0.4%

Discrete Calendar Annual Returns	2020*	2021	2022	2023	2024 YTD
Trojan Ethical Fund (Ireland) X Acc GBP	-0.8%	+10.0%	-4.9%	+4.9%	+0.2%
Trojan Ethical Fund (Ireland) X Acc USD ¹	-0.8%	+10.1%	-4.6%	+5.2%	+0.2%
Trojan Ethical Fund (Ireland) X Acc EUR ¹	-0.9%	+8.9%	-6.5%	+3.2%	+0.0%

Source: Lipper

Past performance is not a guide to future performance.

February Commentary

Your Fund (X Acc GBP) returned -0.5% during the month.

Whilst the UK market is down this year, the S&P 500 has made new all-time highs. For the first time since 1971, it has posted a weekly gain in 16 out of the past 18 weeks. This latest winning streak began in the autumn with expectations for numerous interest rate cuts in 2024. But even as expectations for easier monetary policy have fallen, stocks have continued to rise. Whether it's Nvidia's earnings, or the volte-face in optimism surrounding the US economy, investors seem predisposed to be bullish. Bank of America's Global Fund Manager Survey in February captures the mood. 90% of respondents expect the economy to experience either a soft or no landing in 2024, whilst only 4% expect higher interest rates.

We would suggest that investors face greater uncertainty than this. On a recent podcast, credit strategist Jim Reid pointed out that the next few months represent something of a 'snipers' alley' when it comes to recession risk. This is due to the lagged effect of monetary policy, with the risk today much greater than this time

a year ago. On the flip side, there is also the risk that rates remain higher than markets expect. Not only should this impact on the cost of capital for equities but a more sustained, restrictive environment for rate increases the risk of a worse outcome for the economy.

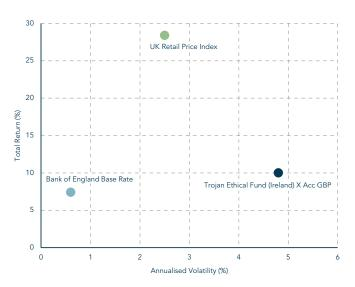
In spite of optimism at the market level, we are starting to find pockets of opportunity. We added this month to the Fund's holding in Nestlé. Sentiment towards the business has deteriorated and the shares have been <u>de-rated</u> from a valuation multiple of 27x earnings at the start of 2022 to 18x today, its lowest in over a decade. The company is facing various operational headwinds, as well as overblown fears surrounding weight-loss drugs. We have met with management and remain confident that the business's core growth drivers, namely Pet Care and Coffee, mean it is well-placed to grow at attractive margins over the long run.

¹ Hedged. Differences in interest rates may contribute to differences in performance between share classes.





RETURN VS VOLATILITY SINCE LAUNCH (07/10/2020)



Source: Lipper

RISK ANALYSIS

Risk analysis since launch (07/10/20)	Trojan Ethical Fund (Ireland) X Acc GBP
Total Return	+10.0%
Max Drawdown ²	-7.2%
Best Month	+3.6%
Worst Month	-2.9%
Positive Months	+60.0%
Annualised Volatility ³	+4.8%

 $^{2}\,\mathrm{Measures}$ the worst investment period

³ Measured by standard deviation of annual returns

Source: Lipper Past performance is not a guide to future performance

TOP 10 HOLDINGS (EXCLUDING GOVERNMENT BONDS)

Invesco Physical Gold	8.8%
Nestlé	3.6%
Visa	3.4%
Unilever	3.2%
Royal Mint Physical Gold	3.1%
Microsoft	2.3%
Alphabet	2.3%
Becton Dickinson	1.7%
Experian	1.6%
American Express	1.4%
Total Top 10	31.5%
5 Other Equity holdings	4.2%
US TIPS	33.0%
Short-dated Gilts	13.3%
Short-dated US Treasuries	13.3%
UK Index-linked	3.2%
Cash	1.5%
TOTAL	100.0%
Source: Factset. Holdings subject to change.	

RESPONSIBLE INVESTMENT



The Net Zero Asset Managers initiative

FUND INFORMATION

A copy of the latest Prospectus (in English) and the KIIDs / KIDs for each class (in English) upon which you should base your investment decision, is available from Link Fund Administrators (Ireland) Ltd, the Fund's Administrator and Registrar (Authorised and Regulated by the Central Bank of Ireland) on (+353) 1 400 5300.

Dividend Ex Dates

Sub-fund of Trojan Funds (Ireland) plc UCITS authorised by the Central Bank of Ireland Investment Manager Troy Asset Management Limited 33 Davies Street London W1K 4BP Tel: 020 7499 4030 Fax: 020 7491 2445 email: busdev@taml.co.uk Fund Manager Charlotte Yonge £ Sterling, \$ US Dollar*, *Hedged shareclass € Euro*, \$ SGD* Launch Date 7 October 2020 Administrator Link Fund Administrators (Ireland) Limited

	d Pay Dates ember (interim), 31 March (final)
Dividend Yield ('X' Inc GBP shares) 0.25%	
Benchm	*****
refer to t	a information on the benchmarks used please the 'use of benchmarks' section in the fund ion sheet, available from our <u>website</u>
refer to t	the 'use of benchmarks' section in the fund ion sheet, available from our <u>website</u>
refer to t informat Registra	the 'use of benchmarks' section in the fund ion sheet, available from our <u>website</u>
refer to t informat Registra	the 'use of benchmarks' section in the fund ion sheet, available from our <u>website</u>

Daily at 11am U Tel: (+353) 1 400	
Minimum Inves	tment £ Sterling, \$ US Dollar, € Euro, \$ SGD 1,000
TROEXGA_ID (>	(Acc GBP), TROEXGI_ID (X Inc GBP)
ISINs	CDD V I V IFOODA (CAONIOO /CDD V A V
IEOODN 4C 40D1 2 //	
•	GBP X Inc), IE00BMC49N98 (GBP X Acc)
IE00BMC49T50 (U	JSD X Inc), IE00BMC49N48 (GBP X Acc) JSD X Inc), IE00BMC49S44 (USD X Acc) (EUR X Inc), IE00BMC49L74 (EUR X Acc)

1.00%

'X' shares:

Tel: (+353) 1 400 5300





Important Information

Please refer to Troy's Glossary of Investment terms here. Fund performance data provided is calculated net of fees with income reinvested unless stated otherwise. All performance and income data is in relation to the stated share class, performance of other share classes may differ. Past performance is not a guide to future performance. Overseas investments may be affected by movements in currency exchange rates. The value of an investment and any income from it may fall as well as rise and investors may get back less than they invested. The historic dividend yield reflects distributions declared over the past twelve months as a percentage of the fund's price, as at the date shown. The yield is not guaranteed and will fluctuate. It does not include any preliminary charge and investors may be subject to tax on their distributions. The UK Retail Prices Index (RPI) is a target benchmark for the fund as the Fund aims to achieve a return (the money made or lost on an investment) that is above the rate of inflation, reference to other benchmarks are for comparative purposes only. Tax legislation and the levels of relief from taxation can change at any time. Any change in the tax status of a Fund or in tax legislation could affect the value of the investments held by the Fund or its ability to provide returns to its investors. The tax treatment of an investments will be met. The Fund may use currency forward derivatives for the purpose of efficient portfolio management. The UK RPI figures shown are a combination of the actual rate of RPI, as calculated by the Office of National Statistics, and estimates for the previous month. This is a marketing communication.

Neither the views nor the information contained within this document constitute investment advice or an offer to invest or to provide discretionary investment management services and should not be used as the basis of any investment decision. Any decision to invest should be based on information contained in the prospectus, the relevant key investor information document and the latest report and accounts. The investment policy and process of the Fund(s) may not be suitable for all investors. If you are in any doubt about whether the fund(s) is/ are suitable for you, please contact a professional adviser. References to specific securities are included for the purposes of illustration only and should not be construed as a recommendation to buy or sell these securities. Although Troy Asset Management Limited considers the information included in this document to be reliable, no warranty is given as to its accuracy or completeness. The opinions expressed at the date of this document and, whilst the opinions stated are honestly held, they are not guarantees and should not be relied upon and may be subject to change without notice. Third party data is provided without warranty or liability and may belong to a third party. In line with the Fund's prospectus, the Fund is authorised to invest in transferable securities and money market instruments issued or guaranteed by an EEA state, one or more local authorities, a third country, or a public international body to which one or more EEA states belong. The Investment Manager would only consider investing more than 35% of the Fund's assets in UK or US government issued transferable securities or approved money market instruments.

Consider investing more than 35% of the Fund's assets in UK or US government issued transferable securities or approved money market instruments.

This document relates to one or more sub-funds of Trojan Funds (Ireland) plc (the "Funds"). Trojan Fund (Ireland) plc is authorised in Ireland by the Central Bank of Ireland and is a scheme recognised by the UK Financial Conduct Authority (FCA). Trojan Fund (Ireland) and Trojan Income Fund (Ireland) are registered for distribution in Austria (certain share classes only), Germany (certain share classes only), Ireland, Italy (for institutional investors only), Singapore (for institutional investors only), Switzerland and the UK. Trojan Fund (Ireland) is registered for distribution in Ireland, Singapore (for institutional investors only), Switzerland and the UK. Trojan Global Income Fund (Ireland) is registered for distribution in Ireland, Spain (certain share classes only), Switzerland and the UK. Trojan Global Income Fund (Ireland) is registered for distribution in Ireland, Spain (certain share classes only), Switzerland and the UK. Trojan Global Income Fund (Ireland) is registered for distribution in Ireland, Spain (certain share classes only), Switzerland and the UK. Trojan Global Income Fund (Ireland) is registered for distribution in Ireland, Spain (certain share classes only), Switzerland and the UK. Trojan Global Income Fund (Ireland) is registered for distribution in Ireland, Spain (certain share classes only), Switzerland and the UK. Trojan Global Income Fund (Ireland) is registered for distribution in Ireland, Singapore (for institutional investors only), Switzerland and the UK. Trojan Global Income Fund (Ireland) is registered for distribution in Ireland, Singapore (for institutional investors), Syain and Portugual by Spain and Portugual is Zerder Punds (Ireland) is registered in other pursual investors in Spain and Portugual is Zerder Punds (Ireland) in Ireland Spain Ireland Ire

The base currency of the Fund is GBP. Share classes denominated in other currencies are hedged to reduce the impact on your investment of movements in the exchange rate between the base currency of the Fund (GBP) and the currency of the share class. Where the Fund seeks to hedge against currency fluctuations, while not intended, this could result in over-hedged or under-hedged positions due to external factors outside the control of the Fund.

This document relates to one or more sub-funds of Trojan Funds (Ireland) plc (the "Funds"). Issued by Troy Asset Management Limited (registered in England & Wales No. 3930846). Registered office: 33 Davies Street, London W1K 4BP. Authorised and regulated by the Financial Conduct Authority (FRN: 195764) and registered with the U.S. Securities and Exchange Commission ("SEC") as an Investment Adviser (CRD: 319174). Registration with the SEC does not imply a certain level of skill or training. Any fund described in this document is neither available nor offered in the USA or to U.S. Persons.

© Troy Asset Management Limited 2024

