



Janaury 2024 taml.co.uk

The natural world and its capital

"Only when the last tree is cut down, the last fish eaten, and the last stream poisoned, you will realise that you cannot eat money."

Cree Indian Proverb

As we bid farewell to the winter solstice, we embark on a new year with days slowly stretching longer. The promise of spring lies on the horizon, and we will soon witness nature's transformation. Amidst our admiration for nature's beauty and its wonder, there lies an often-overlooked question: what economic value does nature hold?

Natural capital in many ways forms the foundation for all other types of capital. It delivers essential services crucial for businesses and people, including providing resources (food, water, timber), regulating climate and disease, and supporting nutrient cycles and crop pollination. In 2019, the OECD estimated the annual value of natural ecosystems at \$125-140 trillion, surpassing global GDP by more than one and a half times¹.

Over time, human activities have stressed natural ecosystems and reduced biodiversity. This degradation poses both business and financial risks, ranging from the increasing scarcity of raw materials to less stable supply chains.

New policies to protect the natural environment will also impact companies. For example, the EU's law on deforestation-free products, which impacts various sectors like agriculture, energy, construction, and infrastructure, ensures products consumed in Europe will not contribute to deforestation or forest degradation. The regulatory focus is only likely to increase for companies interacting with biodiversity and nature.

The Task Force on Nature-related Financial Disclosures (TNFD)

The financial realm has also found itself under intensified scrutiny. In September 2023, the

TNFD released its highly anticipated disclosure framework. This is a global initiative pushing businesses to disclose and manage their impact on nature.

Investors will now have greater transparency from companies to evaluate the nature-related risks (and opportunities) impacting the financial sustainability of their investments. This in turn means that investment professionals will have to give greater thought as to how the loss of nature and increasing regulation has the capacity to impact the durability of long-term portfolio returns.

Given Troy's historically significant exposure to consumer staples companies, our focus on biodiversity, deforestation, and water scarcity has been an important part of our research and company analysis for some time.

In 2019, we first explored the topics of plastic use and palm oil and have since explored other nature-related themes. Our aim is to gauge the efforts that portfolio companies make to mitigate their impact on nature and prevent damage to natural ecosystems. This serves to safeguard the resilience of their businesses while mitigating regulatory and reputational risks.

Pernod Ricard and Diageo on sustainable agriculture

During the quarter, dedicated sustainability meetings with both Pernod Ricard and Diageo highlighted their efforts to protect raw materials against soil erosion and challenging farming conditions. Both companies rely on commodities such as grapes, barley, corn, wheat, and agave for premium spirits.

They seek to use these resources whilst reducing their own environmental impact by prioritising regenerative agricultural techniques that enhance the health of ecosystems. Pernod particularly focuses on preserving land in the Cognac and Champagne farming regions.

Not only is land degradation from human impact a long-term risk, climate change is also changing





farming conditions. As summers become hotter, many grape varieties are becoming less acidic and sweeter, which may be problematic for cognac supply 20-30 years from now. Pernod is investing in the development of new grape varieties that can withstand the effects of climate change.

By investing in regenerative agriculture both Pernod and Diageo are shifting away from conventional practices to promote natural processes, minimising chemical use, and fostering local biodiversity. Pernod has been an early supporter of the International Union for Conservation of Nature's Agriculture and Land Health Initiative. This offers subsidies to farmers that adopt more efficient and environmentally friendly equipment. Through its Sustainable Solutions programme, Diageo collaborates closely with smallholder farmers, who supply up to 80% of their raw materials, emphasising strategic and long-term supplier relations to promote sustainable supply chains.

These conversations are encouraging for investors in these businesses. They reveal that Pernod and Diageo are proactive in taking a long-term approach and anticipating the lasting benefits that will flow from their sustainability initiatives. There is a lot of work ahead but we believe taking early action will position these companies favourably for the future.

Nestlé on deforestation

"Keeping your batting average high on futurefocused projects has always been the hallmark of successful company management." Mark Schneider, CEO of Nestlé

Nestlé's proactive stance on tackling commoditydriven deforestation has proven already to be a strategic advantage. The company invested in deforestation-free supply chains over a decade ago, committing to zero deforestation by 2025. This strategic move positioned the company ahead of regulatory changes, such as the recent EU regulations on deforestation-linked commodities.

In 2022, Nestlé achieved over 99% assessed deforestation-free status across many raw materials including meat, palm oil, pulp, soy, and sugar and is now targeting the same for coffee and cocoa. Their 'Forest Positive' strategy includes a reforestation goal of planting 200 million trees by 2030, emphasising support for suppliers and farmers in conservation and restoration initiatives.

Many of Nestlé's suppliers are smallholder farmers. Deforesting land to increase their farmed land is often an economically advantageous choice, but one that comes at a cost to the wider environment. Nestlé's strategy therefore strongly emphasises long-term supplier partnerships and education, providing financial support and forward planning to ensure farmers are not thrust further into poverty due to global efforts to preserve forests.

Nestlé is in the process of finding ways to communicate these efforts to consumers, so that brand perception and consumer loyalty are enhanced. The company is a prime example of what it takes to build and nurture enduring brands. A proactive commitment to environmental responsibility is aimed at remaining competitive in a dynamic and changing environment. This provides insight into Nestlé's corporate culture and management's foresight.

Large multinationals like Nestlé often face difficult trade-offs; aligning increased volumes with environmental responsibility is not without its challenges. Navigating this delicate balance requires strategic decision-making to ensure sustained growth without compromising on sustainability goals. Nestlé consistently strives for improvements and acknowledges that there's more to do. While not perfect, Nestlé is an exemplar of a company that is rising to this complex challenge.

Nature and investing

Extended periods of human activity have resulted in the gradual degradation of our ecosystems. Despite this, nature exhibits a remarkable ability to rejuvenate and repair itself when given the necessary space to do so.

The TNFD serves as a valuable framework for organisations to report and address evolving nature-related dependencies, impacts, risks, and opportunities. This framework encourages a more intentional and structured consideration of these issues by businesses and investors.

As long-term investors, our goal is to invest in companies that can deliver sustainable and





growing returns on capital. Climate change and nature degradation, coupled with increased regulation, will affect our portfolio companies over the timescales that we invest, hence the need to proactively consider such risks.

Our deep research and continuous engagements with companies aims to ensure their business models are founded on sustainable practices. The examples provided underscore the ways in which our portfolio companies are taking necessary action for improved future resilience. While there is considerable work ahead, we recognise the importance of adapting. Just as ecosystems can thrive through gradual change, long-term investors must adapt to address the growing challenges posed by nature and climate change. The TNFD's framework will further strengthen our efforts in navigating these changes.

Sian-Azilis Evans

January 2024





Responsible Investment at Troy



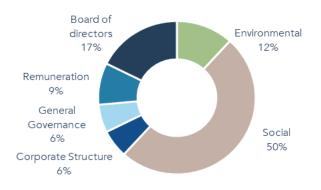


NET ZERO ASSET MANAGERS INITIATIVE

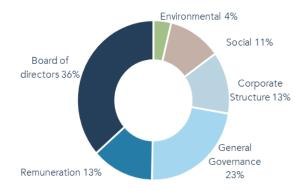
Voting

	2022	2023
Meetings Held	108	98
Meetings voted	100%	100%
Meetings with at least 1 vote Against Management*	29%	48%
Management Resolutions		
Total management resolutions	1,643	1,618
Votes against management resolutions*	4%	8%
Votes against ISS recommendations	4%	10%
Shareholder Resolutions		
Total shareholder resolutions	95	79
Votes in favour of shareholder resolutions	28%	43%
Votes against ISS recommendations Source: ISS. *This may include abstentions.	17%	24%

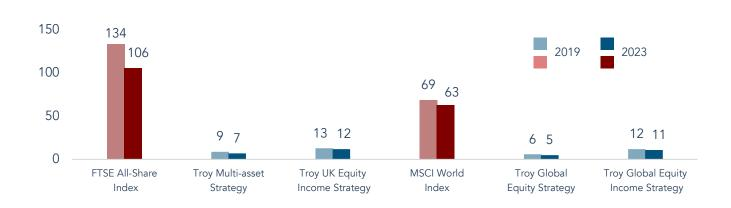
VOTES IN FAVOUR OF SHAREHOLDER RESOLUTIONS - 2023



VOTES AGAINST MANAGEMENT RECOMMENDATIONS - 2023 (BOTH MANAGEMENT AND SHAREHOLDER RESOLUTIONS)



Portfolio Carbon Footprint (Tons CO2e / \$M Invested)*



*Carbon footprint calculated using market capitalisation.

Source: MSCI ESG Manager, portfolio holdings as at 31 December 2023 and data as at 4 January 2024. Asset Allocation subject to change. The information provided is based on calculations relating to corporate securities only. Where the fund holds other asset classes, such as cash or government bonds, these are excluded from the portfolio. The information shown relates to a mandate which is representative of, and has been managed in accordance with, the relevant Troy Strategy. Past performance is not a guide to future performance. All references to benchmarks are for comparative purposes only.

TROY ASSET MANAGEMENT

Engagements

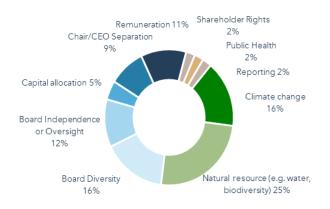


Current Alignment of our Holdings with Net Zero by 2050

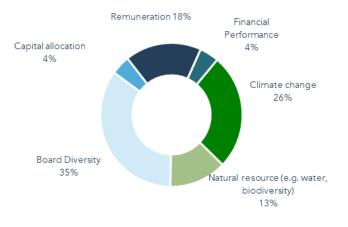


Troy has categorised all equity holdings along an alignment maturity scale in accordance with the Institutional Investors Group on Climate Change's (IIGCC) Net Zero Investment Framework methodology. This reflects our commitment under the Net Zero Asset Managers initiative to ensure our investments are on track to meet global ambitions of net zero emissions by 2050 or sooner. We currently have engagements underway with all holdings deemed 'not aligning', our goal is to move all holdings along the climate maturity scale with the ultimate objective of achieving net zero. For further information please see <u>Troy's Climate</u> <u>Change Mitigation Policy.²</u>

2023 - 23 ENGAGEMENTS WITH 18 COMPANIES



2022 - 44 ENGAGEMENTS WITH 29 COMPANIES



Source: Troy Asset Management, 31 December 2023. *Environmental, Social or Governance

²This policy outlines the consideration of climate risk in our investment decision-making process for mandates which meet the criteria under Article 8 of the European Union's Sustainable Finance Disclosure Regulation





Disclaimer

Further information relating to how ESG integration is applied to the fund can be found in the fund prospectus and investor disclosure document. For further information relating to Troy's approach to company voting and engagement, please see Troy's Responsible Investment and Stewardship Policy available at www.taml.co.uk.

Please refer to Troy's Glossary of Investment terms <u>here</u>. The document has been provided for information purposes only. Neither the views nor the information contained within this document constitute investment advice or an offer to invest or to provide discretionary investment management services and should not be used as the basis of any investment decision. The document does not have regard to the investment objectives, financial situation or particular needs of any particular person. Although Troy Asset Management Limited considers the information included in this document to be reliable, no warranty is given as to its accuracy or completeness. The views expressed reflect the views of Troy Asset Management Limited at the date of this document; however, the views are not guarantees, should not be relied upon and may be subject to change without notice. No warranty is given as to the accuracy or completeness of the information included or provided by a third party in this document. Third party data may belong to a third party.

Past performance is not a guide to future performance. All references to benchmarks are for comparative purposes only. Overseas investments may be affected by movements in currency exchange rates. The value of an investment and any income from it may fall as well as rise and investors may get back less than they invested. The investment policy and process of the may not be suitable for all investors. Tax legislation and the levels of relief from taxation can change at any time. References to specific securities are included for the purposes of illustration only and should not be construed as a recommendation to buy or sell these securities.

All reference to FTSE indices or data used in this presentation is © FTSE International Limited ("FTSE") 2024. 'FTSE ®' is a trademark of the London Stock Exchange Group companies and is used by FTSE under licence.

Issued by Troy Asset Management Limited (registered in England & Wales No. 3930846). Registered office: 33 Davies Street, London W1K 4BP. Authorised and regulated by the Financial Conduct Authority (FRN: 195764) and registered with the U.S. Securities and Exchange Commission ("SEC") as an Investment Adviser (CRD: 319174). Registration with the SEC does not imply a certain level of skill or training.

© Troy Asset Management Limited 2024