



## Trojan Income Fund (Ireland)

All data as at 31 August 2019

www.taml.co.uk

**Fund Size** 

£196m

Yield

3.7%

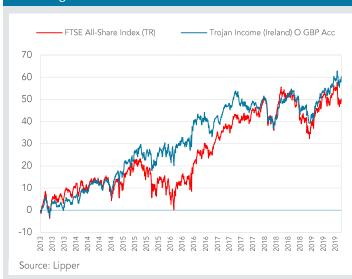
The Fund seeks to provide income with the potential for capital growth in the medium (3 to 5 years) term. The investment policy is to invest at least 80% of its Net Asset Value in UK equities and equity related securities.

**Prices** 1.6019 GBP 1.2483 GBP 1.6449 USD 1.2866 USD

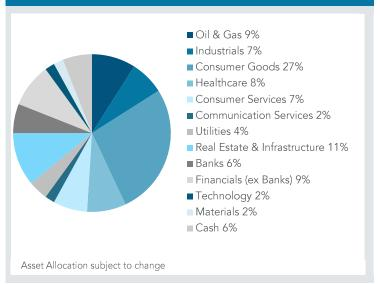
1.5163 EUR 1.1830 EUR 1.5403 SGD 1,2810 SGD 'O' accumulation

'O' income shares

Percentage Growth 15/04/2013 to 31/08/2019



#### Asset Allocation



Total Return to 31 August 2019	15/04/2013 Since launch	31/08/14 5 years	31/08/16 3 years	31/08/18 1 year	28/02/19 6 months
Trojan Income Fund (Ireland) (O Acc GBP)	+60.2%	+41.2%	+13.7%	+5.5%	+9.1%
FTSE All-Share Index (TR)+	+50.2%	+31.2%	+20.2%	+0.4%	+4.3%

Discrete Calendar Annual Returns	2013	2014	2015	2016	2017	2018	2019 YTD
Trojan Income Fund (Ireland) (O Acc GBP)	+6.3%	+9.7%	+10.5%	+9.9%	+6.1%	-7.2%	+15.0%

Source: Lipper

+© FTSE International Limited 2019.

## Past performance is not a guide to future performance

NB: Prior to its conversion on 29 March 2019 the Fund was a feeder fund called the Trojan Income Feeder Fund (Ireland).

## **August Commentary**

The Fund (O Acc GBP) produced a return of -0.5% during the month compared to a return of -3.6% for the FTSE All-Share Index (TR). Over the last month the financial become increasingly preoccupied with the 'inversion of the yield curve'. In normal circumstances investors rationally expect to receive a higher rate of interest in return for lending money for a longer period of time. At the moment however, investors lending to both the UK and US governments for ten years receive a lower annualised return than those lending for 3 months. This is the result of an expectation that interest rate cuts will be the inevitable central bank response to slowing economic growth. Inverted yield

curves have often presaged recession and as such equity markets have been volatile over the last month.

More cyclical sectors such as oil & gas and financials were hardest hit by this volatility. Banks are forecast to see reduced net interest margins and demand for energy usually moderates in times of weaker economic growth.

The Fund has protected you well against this volatility. The underlying portfolio has limited bank exposure and has eschewed stocks such as the life insurance companies. Although we have conviction in the improving cash flows from the Fund's investments in BP and Royal Dutch Shell,

the holdings here are limited in size by our recognition of their cyclicality.

Conversely, the investments in defensive consumer companies such as Nestlé and Unilever have performed notably well. Investments in income-producing property infrastructure companies delivered robust positive returns in most cases, with Assura, an investor in GP surgeries, the best-performing holding in the portfolio. Although we would much rather report that your investments had experienced a positive absolute return, it is the preservation of capital in weaker markets that enables the portfolio to steadily compound over the long term.

# Trojan Income Fund (Ireland)

All data as at 31 August 2019

www.taml.co.uk

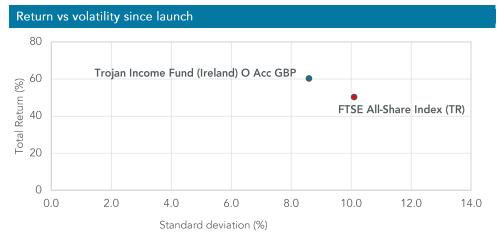
3.4

41.2

53.3

5.5

100.0



Top 10 holdings	% Fund
Unilever	5.9
Royal Dutch Shell	4.5
ВР	4.4
Compass	4.3
GlaxoSmithKline	4.3
Lloyds	3.9
Experian	3.6
National Grid	3.5
AstraZeneca	3.4

Risk analysis since launch (15/04/2013)	Trojan Income Fund (Ireland) <sup>O Acc GBP</sup>	FTSE All-Share Index (TR)
Total Return	+60.2%	+50.2%
Max Drawdown <sup>1</sup>	-11.0%	-18.7%
Best Month	+5.7%	+6.8%
Worst Month	-5.4%	-5.7%
Positive Months	+56.6%	+57.9%
Annualised Volatility <sup>2</sup>	+8.6%	+10.1%
© ETSE International Limited 2019		

Holdings subject to change

RELX

TOTAL

Total Top 10

29 other holdings

Cash & Equivalent

Source: Lipper <sup>1</sup> Measures the worst investment period <sup>2</sup>Measured by standard deviation of annual returns.

## Fund information

A copy of the latest Prospectus (in English) and the KIIDs for each class (in English and German) upon which you should base your investment decision, is available from Link Fund Administrators (Ireland) Ltd, the Fund's Administrator and Registrar (Authorised and Regulated by the Central Bank of Ireland) on (+353) 1 400 5300.

#### Structure

Sub-fund of Trojan Funds (Ireland) plc UCITS authorised by the Central Bank of Ireland

#### Investment Manager

email: info@taml.co.uk

Troy Asset Management Limited 33 Davies Street London W1K 4BP Tel: +44 (0)20 7499 4030 Fax: +44 (0)20 7491 2445

 Fund Manager
 Francis Brooke

 Assistant Fund Manager
 Hugo Ure

 Currencies
 £ Sterling, \$ US Dollar\*,

 \*Hedged shareclass
 € Euro\*, \$ SGD\*

Fund Launch Date 15 April 2013

#### Benchmarks

For more information on the benchmarks used please refer to the 'use of benchmarks' section in the fund information sheet, available from our <u>website</u>

## Ongoing Charges

'O' (ordinary) shares: 1.17%

#### Dividend Ex Dates

1 August (interim), 1 February (final)

#### **Dividend Pay Dates**

30 September (interim), 31 March (final)

#### Fund Yield Historic ('O' Inc GBP share)

Yield: 3.73%

#### Administrator

Link Fund Administrators (Ireland) Limited 2 Grand Canal Square Grand Canal Harbour

Dublin 2, Ireland Tel: (+353) 1 400 5300

Minimum Investment

f Sterling, \$ US Dollar, € Euro, \$ SGD 250,000

(An initial charge of 5% applies, which may be waived)

## Dealing

Daily at 11am (UK) Tel: (+353) 1 400 5300

#### Registrar

Link Fund Administrators (Ireland) Limited

#### Auditor

Ernst & Young LLP

## Depositary

BNY Mellon Trust Company (Ireland) Limited

## Bloomberg

TJIFOGI\_ID (GBP O Inc), TJIFOGA\_ID (GBP O Acc)

#### ISIN

IE00B943NN14 (GBP O Inc), IE00B8255S12 (GBP O Acc)
IE00B96BR644 (USD O Inc), IE00B95WTH31 (USD O Acc)
IE00B947ZW64 (EUR O Inc), IE00B96MWN96 (EUR O Acc)
IE00BGM16D79 (SGD O Inc), IE00BGM16F93 (SGD O Acc)

FTSE International Limited 2019

# Trojan Income Fund (Ireland)

Important Information

www.taml.co.uk

Fund performance data provided is calculated net of fees unless stated otherwise. Past performance is not a guide to future performance. All references to benchmarks are for comparative purposes only. Overseas investments may be affected by movements in currency exchange rates. The value of an investment and any income from it may fall as well as rise and investors may get back less than they invested. Neither the views nor the information contained within this document constitute investment advice or an offer to invest or to provide discretionary investment management services and should not be used as the basis of any investment decision. Any decision to invest should be based on information contained in the prospectus, the relevant key investor information document and the latest report and accounts. The investment policy and process of the fund(s) may not be suitable for all investors. If you are in any doubt about whether the fund(s) is/are suitable for you, please contact a professional adviser. References to specific securities are included for the purposes of illustration only and should not be construed as a recommendation to buy or sell these securities.

Although Troy Asset Management Limited considers the information included in this document to be reliable, no warranty is given as to its accuracy or completeness. The opinions expressed are expressed at the date of this document and, whilst the opinions stated are honestly held, they are not guarantees and should not be relied upon and may be subject to change without notice. Third party data is provided without warranty or liability and may belong to a third party.

Investors in Austria, Germany and Spain may obtain a copy of the prospectus, relevant key investor information document(s), memorandum and articles of association and financial statements in English (with the exception of the KIIDs which are also available in German and Spanish) free of charge from www.fundinfo.com and/or the respective information agent. The Funds' information agent In Germany is Zeidler Legal Services, Bettinastraße 48, 60325, Frankfurt, Germany. The Funds' information agent in in Austria is Erste Bank, Graben 21, 1010 Wien, Österreich. This document may be made available only to professional investors in Germany, Austria or Spain and should not be passed to anyone in these countries other than a professional investor.

Investors in Switzerland can obtain a copy of the prospectus, the key investor information document(s) (edition for Switzerland), the memorandum and articles of association, the latest annual and semi-annual report, and further information free of charge from the representative in Switzerland: Carnegie Fund Services S.A., 11, rue du Général-Dufour, CH-1204 Geneva, Switzerland, web: www.carnegie-fund-services.ch. The Swiss paying agent is: Banque Cantonale de Genève, 17, quai de l'Ile, CH-1204 Geneva, Switzerland. The latest share prices can be found on www.fundinfo.com. In respect of Shares distributed in Switzerland the place of jurisdiction is at the registered office of the representative in Switzerland.

The offering of Shares has not been and will not be notified to the Belgian Financial Services and Markets Authority (Autoriteit voor Financiële Diensten en Markten/Autorité des Services et Marchés Financiers). The Shares may be offered in Belgium only to a maximum of 149 investors or to investors investing a minimum of €250,000 or to professional or institutional investors, in reliance on Article 5 of the Belgian Law of 3 August 2012. This document may be distributed in Belgium only to such investors for their personal use and exclusively for the purposes of information. Accordingly, this document may neither be used for any other purpose nor passed on to any other person in Belgium.

The Fund is registered for distribution in Italy for professional investors only.

In Singapore, the offer or invitation to subscribe for or purchase Shares is an exempt offer made only: (i) to "institutional investors" pursuant to Section 304 of the Securities and Futures Act, Chapter 289 of Singapore (the "Act"), (ii) to "relevant persons" pursuant to Section 305(1) of the Act, (iii) to persons who meet the requirements of an offer made pursuant to Section 305(2) of the Act, or (iv) pursuant to, and in accordance with the conditions of, other applicable exemption provisions of the Act. This document may not be provided to any other person in Singapore.

Issued by Troy Asset Management Limited, 33 Davies Street, London W1K 4BP (registered in England & Wales No. 3930846). Registered office: Hill House, 1 Little New Street, London EC4A 3TR. Authorised and regulated by the Financial Conduct Authority (FRN: 195764).

All reference to FTSE indices or data used in this presentation is © FTSE International Limited ("FTSE") 2019. 'FTSE ®' is a trade mark of the London Stock Exchange Group companies and is used by FTSE under licence.

Copyright Troy Asset Management Limited 2019