



All data as at 31 December 2022

taml.co.uk

Trojan Income Fund

The investment objective of the Trojan Income Fund is to seek to achieve income with the potential for capital growth in the medium term (3 to 5 years). The Fund must invest at least 80% of its assets in UK equities.

PRICES

334.60p

O' accumulation shares

165.65p

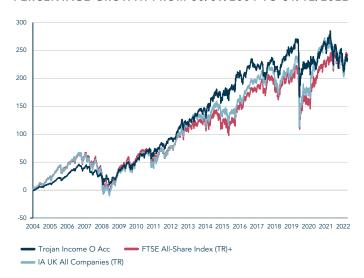
'O' income shares

YIELD* 2.8%

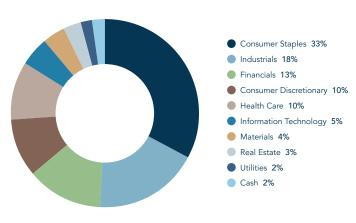
fund size £1,604m

'O' income shares
*historic dividend yield

PERCENTAGE GROWTH FROM 30/09/2004 TO 31/12/2022



ASSET ALLOCATION



Source: Factset. Asset Allocation is subject to change.

Total Return to 31 December 2022	30/09/04 Since launch	31/12/12 10 years	31/12/17 5 years	31/12/19 3 years	31/12/21 1 year	30/06/22 6 months
Trojan Income Fund O Acc	+234.6%	+75.0%	+2.2%	-8.7%	-12.5%	+2.7%
IA UK All Companies (TR)	+235.7%	+84.1%	+8.5%	-0.3%	-9.3%	+4.1%
FTSE All-Share Index (TR)+	+241.1%	+88.2%	+15.5%	+7.1%	+0.3%	+5.1%

Discrete Calendar Annual Returns	2005	2006	2007	2008	2009	2010	2011	2012	2013
Trojan Income Fund O Acc	+11.7%	+16.8%	+5.0%	-12.1%	+14.7%	+14.4%	+6.3%	+9.9%	+20.2%
	2014	2015	2016	2017	2018	2019	2020	2021	2022
	+10.0%	+10.7%	+10.2%	+6.3%	-7.1%	+20.4%	-9.6%	+15.6%	-12.5%

*© FTSE International Limited 2023

Past performance is not a guide to future performance.

Source: Lipper

December Commentary

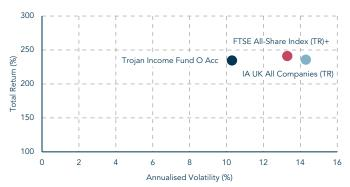
Your Fund delivered a return of -1.1% during the month compared to -1.4% for the FTSE All-Share Index (TR GBP). For 2022 as a whole, US and Global indices delivered negative returns with the S&P 500 and MSCI World both returning -18.2% (TR USD). Your Fund also had a poor year, returning -12.5% (TR GBP). In contrast, the FTSE All-Share (TR GBP) returned +0.3%. The FTSE's outperformance was driven largely by its comparatively high exposure to Energy, Mining, and Banking stocks which benefited from high inflation or increasing interest rates. At Troy, we tend not to invest in these sectors, owing to their capital intensity and cyclicality. Instead, we prefer resilient, high-quality, cash-generative companies, able to deliver consistent long-term dividend growth. While this stance has served the Fund well for much of its life, it was a headwind to returns in 2022.

Despite a disappointing past year, we are optimistic about the outlook for high-quality UK equities. The two big unknowns for markets in 2023 are likely to be i) the path of interest rates and therefore valuations and ii) the ability of companies to navigate a difficult earnings environment. With regards to the former, whilst we do not expect a fast reversal, the most severe valuation falls driven by central bank rate increases are most likely behind us. The UK market is trading at lower valuation multiples relative to long-run levels and compared to other markets. Low valuations tend to bode well for prospective returns. With regard to earnings, corporate profits will likely be under pressure from inflation and a weak economic backdrop. However, given Troy's quality bias, your Fund is overwhelmingly exposed to sectors and businesses whose earnings and dividends should prove more defensive than the wider market, much as they have done in past downturns.





RETURN VS VOLATILITY SINCE LAUNCH (30/09/2004)



Source: Lipper

RISK ANALYSIS

Risk analysis since launch (30/09/04)	Fund	IA ²	Index+
Max Drawdown ¹	-28.1%	-46.5%	-45.6%
Annualised Volatility ³	+10.3%	+14.3%	+13.3%

¹ Measures the worst investment period

Source: Lipper

DIVIDEND TRACK RECORD SINCE 31 JANUARY 2005 FULL YEAR TO 31 JANUARY



- Trojan Income Fund 'O' Inc Interim Dividend
- Trojan Income Fund 'O' Inc Final Dividend

TOP 10 HOLDINGS

Unilever	7.7%
Diageo	7.2%
RELX	6.6%
Reckitt Benckiser	5.7%
Experian	4.5%
Compass Group	4.5%
GSK	4.3%
British American Tobacco	4.1%
Procter & Gamble	3.6%
Paychex	3.3%
Total	51.5%
28 other holdings	46.3%
Cash & Equivalent	2.2%
TOTAL	100.0%
Source: Factset. Holdings subject to change.	

FUND MANAGER AWARDS



RESPONSIBLE INVESTMENT







Past performance is not a guide to future performance

FUND INFORMATION

A copy of the latest Prospectus and the KIID for each class (in English) upon which you should base your investment decision is available from Link Fund Solutions Ltd, the Fund's Authorised Corporate Director and Link Fund Administrators Ltd (Authorised and Regulated by the Financial Conduct Authority) on 0345 608 0950. The Trojan Income Fund is closed to new direct investments, but is still available to new investors through major fund platforms.

Sub-fund of Trojan Investment Funds UK UCITS

Investment Manager Troy Asset Management Limited

33 Davies Street London W1K 4BP Tel: 020 7499 4030

Fax: 020 7491 2445

email: busdev@taml.co.uk

Fund Manager Blake Hutchins Fergus McCorkell Assistant Fund Manager

Currency £ Sterling Launch Date 30 September 2004

Authorised Corporate Director

Link Fund Solutions Limited Tel: 0345 300 2110

Dividend Ex Dates

1 August (interim), 1 February (final)

Dividend Pay Dates

30 September (interim), 31 March (final)

Historic Dividend Yield

(historic 'O' Inc shares) 2.84%

Benchmarks

For more information on the benchmarks used please refer to the 'use of benchmarks' section in the fund information sheet, available from our website.

Link Fund Administrators Limited

Auditor

Ernst & Young LLP

Depositary

The Bank of New York Mellon (International) Limited

Dealing

Tel: 0345 608 0950

GB00B01BNW49 (O Inc), GB00B01BP176 (O Acc) GB00B05M9W55 (S Inc), GB00B05M9V49 (S Acc)

B01BP17 (O Acc), B01BNW4 (O Inc)

Bloomberg

TROJINC_LN (O Acc), TROJINI_LN (O Inc)

Ongoing Charges

1.02% 'O' (ordinary) shares: 'S' (charity) shares: 0.77%

Pricing

"O" share class prices published daily in the FT

² IA UK All Companies (TR) +FTSE All-Share Index (TR) ³Measured by standard deviation of annual returns





Important Information

Please refer to Troy's Glossary of Investment terms https://example.com/html/personance. All references to benchmarks are for comparative purposes only. Overseas investments may be affected by movements in currency exchange rates. Investments in mid and smaller cap companies are higher risk than investments in larger companies. The value of an investment and any income from it may fall as well as rise and investors may get back less than they invested. The historic yield reflects distributions declared over the past twelve months as a percentage of the fund's price, as at the date shown. The yield is not guaranteed and will fluctuate. It does not include any preliminary charge and investors may be subject to tax on their distributions.

Neither the views nor the information contained within this document constitute investment advice or an offer to invest or to provide discretionary investment management services and should not be used as the basis of any investment decision. Any decision to invest should be based on information contained in the prospectus, the relevant key investor information document and the latest report and accounts. The investment policy and process of the fund(s) may not be suitable for all investors. If you are in any doubt about whether the fund(s) is/are suitable for you, please contact a professional adviser. References to specific securities are included for the purposes of illustration only and should not be construed as a recommendation to buy or sell these securities. Derivatives (whose value is linked to that of another investment, e.g company shares, currencies) may be used to manage the risk profile of the fund.

Although Troy Asset Management Limited considers the information included in this document to be reliable, no warranty is given as to its accuracy or completeness. The opinions expressed are expressed at the date of this document and, whilst the opinions stated are honestly held, they are not guarantees and should not be relied upon and may be subject to change without notice. Third party data is provided without warranty or liability and may belong to a third party. The fund(s) is/are registered for distribution to the public in the UK only. The fund(s) is/are available to professional investors only in Ireland.

The distribution of shares of sub-funds of Trojan Investment Fund ("Shares") in Switzerland is made exclusively to, and directed at, qualified investors ("Qualified Investors"), as defined in the Swiss Collective Investment Schemes Act of 23 June 2006, as amended, and its implementing ordinance. Qualified Investors can obtain the prospectus, the key investor information documents or, as the case may be, the key information documents for Switzerland, the instrument of incorporation, the latest annual and semi-annual report, and further information free of charge from the representative in Switzerland: Carnegie Fund Services S.A., 11, rue du Général-Dufour, CH-1204 Geneva, Switzerland, web: www.carnegie-fund-services.ch. The Swiss paying agent is: Banque Cantonale de Genève, 17, qual de l'Ille, CH-1204 Geneva, Switzerland.

The offer or invitation to subscribe for or purchase shares in Singapore is an exempt offer made only: (i) to "institutional investors" (as defined in the Securities and Futures Act, pursuant to Section 304 of the Securities and Futures Act, Chapter 289 of Singapore, as amended or modified (the "SFA"); (ii) to "relevant persons" (as defined in Section 305(5) of the SFA) pursuant to Section 305(1) of the SFA, and where applicable, the conditions specified in Regulation 3 of the Securities and Futures (Classes of Investors) Regulations 2018; (iii) to persons who meet the requirements of an offer made pursuant to Section 305(2) of the SFA; or (iv) pursuant to, and in accordance with the conditions of, any other applicable exemption provisions of the SFA.

All reference to FTSE indices or data used in this presentation is © FTSE International Limited ("FTSE") 2023. 'FTSE ©' is a trade mark of the London Stock Exchange Group companies and is used by FTSE under licence. Morningstar logo (© 2023 Morningstar, Inc. All rights reserved.) contained herein: (1) is proprietary to Morningstar and/or its content providers; (2) may not be copied or distributed; and (3) is not warranted to be accurate, complete or timely. Neither Morningstar nor its content providers are responsible for any damages or losses arising from any use of this information.

Issued by Troy Asset Management Limited, 33 Davies Street, London W1K 4BP (registered in England & Wales No. 3930846). Registered office: Hill House, 1 Little New Street, London EC4A 3TR. Authorised and regulated by the Financial Conduct Authority (FRN: 195764) and registered with the U.S. Securities and Exchange Commission ("SEC") as an Investment Adviser (CRD: 319174). Registration with the SEC does not imply a certain level of skill or training. The fund described in this document is neither available nor offered in the USA or to U.S. Persons.

Copyright Troy Asset Management Ltd 2023.

