



Trojan Ethical Income Fund

All data as at 30 September 2023

taml.co.uk

The investment objective of the Trojan Ethical Income Fund is to seek to achieve income with the potential for capital growth in the medium term (3 to 5 years). Its investment policy is to invest at least 80% of its assets in UK and overseas equities, including investment trusts and real estate investment trusts and equity-related securities. At least 60% of its assets will be invested in UK equities and equity-related securities. A maximum of 30% of its assets may also be invested in overseas equities and equity-related securities.

**PRICES** 

138.67p

113.12p

'O' accumulation shares 'O' income shares

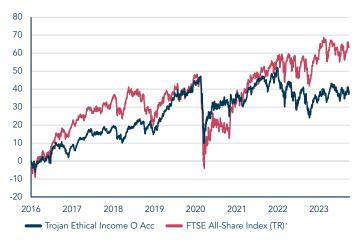
YIELD\*

FUND SIZE

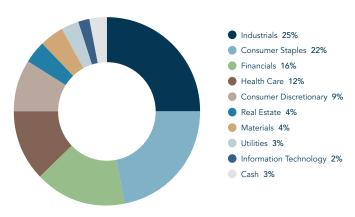
2.7% £228m

'O' income shares \*historic dividend yield

#### PERCENTAGE GROWTH FROM 06/01/2016 TO 30/09/2023



#### **ASSET ALLOCATION**



Source: Factset, Asset Allocation subject to change.

Total Return to 30 September 2023	06/01/16 Since Launch		30/09/18 5 years	30/09/20 3 years		30/09/22 1 year			
Trojan Ethical Income Fund O Acc	+38.79	+38.7%		+4.6%		+9.2%	+9.2% +1.0%		
FTSE All-Share Index (TR)+	+63.6%		+19.7%	+39.8%		+13.8%		+1.4%	
Discrete Calendar Annual Returns	2016#	2017	2018	2019	2020	2021	2022	2023 YTD	
Trojan Ethical Income Fund O Acc	+8.0%	+10.2%	-2.9%	+23.9%	-6.0%	+12.1%	-11.2%	+3.5%	

<sup>&</sup>lt;sup>+</sup>© FTSE International Limited 2023

Past performance is not a guide to future performance.

Source: Lipper

# September Commentary

Your Fund returned +0.0% during the month compared to +1.8% for the FTSE All-Share Index (TR). US bond yields rose sharply during the month in the face of the 'higher for longer' rhetoric around interest rates, while oil prices spiked higher due to further production cuts by Saudi Arabia and Russia. As a result, global equities in general fell, while rare bright spots in UK banks and oil majors supported the FTSE 100.

In terms of portfolio activity, we took some profits in several well-performing names. Consumer Discretionary stocks have been meaningfully strong contributors to the Fund this year. While many retailers have struggled in recent periods, Next plc (+28.3% YTD) has raised its sales and profit guidance three times since January driven by robust consumer demand and further market share gains. In the same sector, InterContinental Hotels (IHG) had a particularly strong start to the year (now +30.7% YTD) as business and consumer travel both rebounded, particularly following the reopening of

the Chinese economy. However, the strongest of the portfolio's Consumer Discretionary holdings has been Domino's Pizza (+32.4% YTD). The company has worked hard to create alignment between itself and its franchisees and this has created a permissive environment for new store openings and rising sales. The market has also responded positively to the appointment of an experienced CEO, Andrew Rennie. Following their strong performances, the holdings in IHG and Domino's were reduced in September, while the holding in Next plc was also pared back earlier in the quarter.

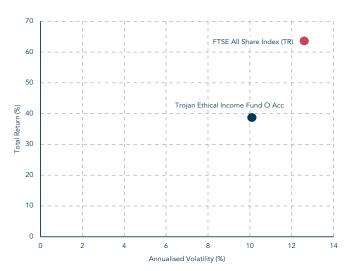
The proceeds of these reductions were invested in what we consider to be attractively valued industrial and consumer goods holdings. In these unsettled and rapidly moving markets, we think this tactical recycling of capital can enable us to deliver additional yield and capital return to investors.

<sup>#</sup>from 6 January 2016





#### RETURN VS VOLATILITY SINCE LAUNCH (06/01/2016)



Source: Lipper

#### **RISK ANALYSIS**

Risk analysis since launch (06/01/16)	Trojan Ethical Income Fund O Acc	FTSE All-Share Index (TR)
Total Return	+38.7%	+63.6%
Max Drawdown <sup>1</sup>	-25.4%	-35.3%
Best Month	+6.6%	+12.7%
Worst Month	-9.1%	-15.1%
Positive Months	+62.0%	+62.0%
Annualised Volatility <sup>2</sup>	+10.1%	+12.6%

<sup>&</sup>lt;sup>1</sup> Measures the worst investment period

Source: Lipper

Past performance is not a guide to future performance

## **FUND INFORMATION**

A copy of the latest Prospectus and the KIID for each class (in English) upon which you should base your investment decision is available from Link Fund Solutions Ltd, the Fund's Authorised Corporate Director and Link Fund Administrators Ltd (Authorised and Regulated by the Financial Conduct Authority) on 0345 608 0950.

#### Structure Sub-fund of Trojan Investment Funds UK UCITS Investment Manager Troy Asset Management Limited 33 Davies Street London W1K 4BP Tel: 020 7499 4030 Fax: 020 7491 2445 email: busdev@taml.co.uk **Fund Manager** Hugo Ure Currency £ Sterling Launch Date 06 January 2016 **Authorised Corporate Director** Link Fund Solutions Limited Tel: 0345 300 2110

# **Dividend Ex Dates** 1 August (interim), 1 February (final) Dividend Pay Dates 30 September (interim), 31 March (final) Historic Dividend Yield 2.72% ('O' Inc shares) Benchmarks For more information on the benchmarks used please refer to the 'use of benchmarks' section in the fund information sheet available from our website Link Fund Administrators Limited Auditor Ernst & Young LLP

The Bank of New York Mellon (International) Limited

Depositary

#### **TOP 10 HOLDINGS**

TOTAL	100.0%
Cash & Equivalent	2.6%
31 Other Holdings	52.5%
Total Top 10	44.9%
CME Group	3.1%
Novartis	3.3%
Nestlé	3.6%
GSK	3.6%
Experian	3.8%
Bunzl	3.8%
Compass Group	3.9%
Reckitt Benckiser	5.9%
RELX	7.0%
Unilever	7.0%

#### RESPONSIBLE INVESTMENT



Signatory of:







D	e	a	li	n	g	
_		i				

Daily at noon Tel: 0345 608 0950

GB00BYMLFL45 (O Inc), GB00BYMLFK38 (O Acc) GB00BYMLFR07 (S Inc), GB00BYMLFQ99 (S Acc)

### SEDOL

BYMLFK3 (O Acc), BYMLFL4 (O Inc)

### Bloomberg

TEIFOAC\_LN (O Acc), TEIFOIN\_LN (O Inc)

# Ongoing Charges (capped)

'O' (ordinary) shares: 1 02% 'S' (charity) shares: 0.77%

"O" share class prices published daily in the FT

<sup>&</sup>lt;sup>2</sup> Measured by standard deviation of annual returns





#### Important Information

Please refer to Troy's Glossary of Investment terms here. Fund performance data provided is calculated net of fees with income reinvested unless stated otherwise. All performance and income data is in relation to the stated share class, performance of other share classes may differ. Past performance is not a guide to future performance. Overseas investments may be affected by movements in currency exchange rates. The value of an investment and any income from it may fall as well as rise and investors may get back less than they invested. The historic yield reflects distributions declared over the past twelve months as a percentage of the fund's price, as at the date shown. It does not include any preliminary charge and investors may be subject to tax on their distributions. Any reference to benchmarks are for comparative purposes only. Tax legislation and the levels of relief from taxation can change at any time. Any change in the tax status of a Fund or in tax legislation could affect the value of the investments held by the Fund or its ability to provide returns to its investors. The tax treatment of an investment, and any dividends received, will depend on the individual circumstances of the investor and may be subject to change in the future. The yield is not guaranteed and will fluctuate. Any objective will be treated as a target only and should not be considered as an assurance or guarantee of performance of the Fund or any part of it. The fund may use currency forward derivatives for the purpose of efficient portfolio management.

Neither the views nor the information contained within this document constitute investment advice or an offer to invest or to provide discretionary investment management services and should not Neither the views not the information contained within this document constitute investment advice or an offer to invest or to provide discretionary investment management services and should not be used as the basis of any investment management services and should not be used as the basis of any investment policy and process of the fund(s) may not be suitable for all investors. If you are in any doubt about whether the fund(s) is/are suitable for you, please contact a professional adviser. References to specific securities are included for the purposes of illustration only and should not be construed as a recommendation to buy or sell these securities. Although Troy Asset Management Limited considers the information included in this document to be reliable, no warranty is given as to its accuracy or completeness. The opinions expressed at the date of this document and, whilst the opinions stated are honestly held, they are not guarantees and should not be relied upon and may be subject to change without notice. Third party data is provided without warranty or liability and may belong to a third party.

The Fund is registered for distribution to the public in the UK but not in any other jurisdiction. The sub-funds are registered for distribution to professional investors only in Ireland.

The distribution of certain share classes of the sub-funds of Trojan Investment Funds ("Shares") in Switzerland is made exclusively to, and directed at, qualified investors ("Qualified Investors"), as defined in the Swiss Collective Investment Schemes Act of 23 June 2006, as amended, and its implementing ordinance. Qualified Investors can obtain the prospectus, the key investor information documents or, as the case may be, the key information documents for Switzerland, the instrument of incorporation, the latest annual and semi-annual report, and further information free of charge from the representative in Switzerland: Carnegie Fund Services S.A., 11, rue du Général-Dufour, CH-1204 Geneva, Switzerland, web: <a href="https://www.carnegie-fund-services.ch">www.carnegie-fund-services.ch</a>. The Swiss paying agent is: Banque Cantonale de Genève, 17, quai de l'Île, CH-1204 Geneva, Switzerland.

Certain sub-funds are registered in Singapore and the offer or invitation to subscribe for or purchase Shares in Singapore is an exempt offer made only: (i) to ""institutional investors"" (as defined in the Securities and Futures Act, Dursuant to Section 304 of the Securities and Futures Act, Chapter 289 of Singapore, as amended or modified (the ""SFA""); (ii) to ""relevant persons"" (as defined in Section 305(5) of the SFA) pursuant to Section 305(1) of the SFA, and where applicable, the conditions specified in Regulation 3 of the Securities and Futures (Classes of Investors) Regulations 2018; (iii) to persons who meet the requirements of an offer made pursuant to Section 305(2) of the SFA; or (iv) pursuant to, and in accordance with the conditions of, any other applicable exemption provisions of the SFA. "

All references to FTSE indices or data used in this presentation is © FTSE International Limited ("FTSE") 2023. 'FTSE ®' is a trade mark of the London Stock Exchange Group companies and is used by FTSE under licence. Issued by Troy Asset Management Limited, 33 Davies Street, London W1K 4BP (registered in England & Wales No. 3930846). Registered office: 33 Davies Street, London W1K 4BP. Authorised and regulated by the Financial Conduct Authority (FRN: 195764) and registered with the U.S. Securities and Exchange Commission ("SEC") as an Investment Adviser (CRD: 319174). Registration with the SEC does not imply a certain level of skill or training. Any fund described in this document is neither available nor offered in the USA or to U.S. Persons.

© Troy Asset Management Ltd 2023.

