



All data as at 31 October 2024

taml.co.uk

# Trojan Global Income Fund

The investment objective of the Trojan Global Income Fund is to seek to achieve income with the potential for capital growth in the medium term (3 to 5 years). The Fund's investment policy is to invest at least 80% of its assets globally in equities and equity-related securities. It may also invest in government and public securities (such as sovereign debt and treasury bills), corporate bonds, real estate (via REITs), private equity, cash, cash equivalents (including money-market instruments) and deposits. Any comparisons against indices are for illustrative purposes only.

PRICES 167.91p 132.81p

O' accumulation shares 'O' income shares

YIELD\*

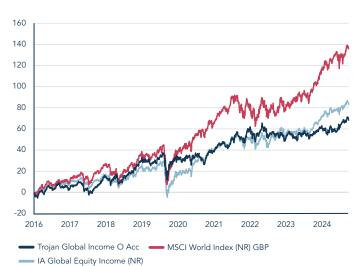
FUND SIZE

3.1%

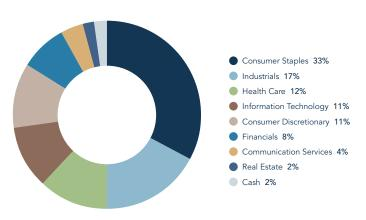
£594m

'O' income shares
\*historic dividend yield

#### PERCENTAGE GROWTH FROM 01/11/2016 TO 31/10/2024



#### **ASSET ALLOCATION**



Source: Factset. Asset Allocation is subject to change

Total Return to 31 October 2024	01/11/2016 Since launch	31/10/2019 5 years	31/10/2021 3 years	31/10/2023 1 year	30/04/2024 6 months
Trojan Global Income Fund O Acc	+68.2%	+31.8%	+15.2%	+11.5%	+6.9%
IA Global Equity Income (NR)	+85.7%	+52.6%	+25.1%	+19.3%	+5.0%
MSCI World Index (NR) GBP	+135.7%	+77.6%	+28.4%	+26.2%	+8.2%

Discrete Calendar Annual Returns	2016#	2017	2018	2019	2020	2021	2022	2023	2024 YTD
Trojan Global Income Fund O Acc	+0.6%	+8.7%	-1.0%	+21.0%	+2.3%	+16.7%	-1.1%	+1.4%	+7.1%

\*Since Launch, 01 November 2016 Source: Lipper

Past performance is not a guide to future performance

## October Commentary

Your Fund returned +1.2% during the month compared to +2.3% for the MSCI World Index (NR) GBP.

We have established a new investment in Rentokil Initial. Some will remember this business, managed by Clive Thompson in the 1980s and 1990s, as it became a conglomerate via acquisition earning Mr Thompson the nickname "Mr 20%" - expected earnings per share growth – until it ended badly. The shares fell by 92% between 1998 to 2009.

Today it is a much better business. Under Andy Ransom the company is focussed on commercial and residential pest control, where it has become the global leader as well as the largest player in the lucrative US market. It also has smaller businesses engaged in facilities management providing washroom hygiene equipment and workwear.

Pest control is an inherently attractive industry (at least from an investment standpoint) given the resilient, repeat, non-discretionary nature of spending in this category, often mandated by regulation, leading to high recurring revenue and decent growth. Further, per capita pest control spend increases as countries develop. A warming planet may further bolster demand.

The industry remains fragmented offering attractive bolt-on acquisition<sup>1</sup> potential.

Companies in the sector also enjoy durable competitive advantages. Scale and local density of operations lead to a superior cost and productivity as well as brand equity.

The second largest player in the US, Rollins (which admittedly is purely focussed on pest control in one geography), enjoys a P/E multiple of 43x. Conversely Rentokil trades on a much more conservative c. 17x 2024 EPS with a 2.3% dividend yield. So why such a big discount?

Rentokil has temporarily stumbled following the acquisition of the US pest business called Terminix. At Troy we are wary of large corporate deals, and this was no exception leading us to refrain from investing while the deal progressed and the valuation of the shares declined. Herein lies the opportunity. Although we may have a few more bumpy quarters we are being given the opportunity to establish an investment in a high-quality global asset at a tantalizing valuation.

<sup>1</sup>Bolt-on acquisition refers to the acquisition of smaller companies, usually in the same line of business, that presents strategic value.





#### RETURN VS VOLATILITY SINCE LAUNCH (01/11/2016)



Source: Lipper

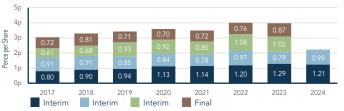
#### **RISK ANALYSIS**

Risk analysis since launch (01/11/2016)	Trojan Global Income O Acc	IA Global Equity Income (NR)	MSCI World Index NR (£)
Total Return	+68.2%	+85.7%	+135.7%
Max Drawdown <sup>1</sup>	-18.7%	-26.6%	-26.1%
Best Month	+6.8%	+11.1%	+9.2%
Worst Month	-6.5%	-11.5%	-10.6%
Positive Months	+64.2%	+65.3%	+66.3%
Annualised Volatility <sup>2</sup>	+9.3%	+10.5%	+12.0%

- <sup>1</sup> Measures the worst investment period
- <sup>2</sup> Measured by standard deviation of annual returns

Source: Lipper Past performance is not a guide to future performance

#### **DIVIDEND TRACK RECORD SINCE 1 NOVEMBER 2016**



Past performance is not a guide to future performance

#### **TOP 10 HOLDINGS**

4.3% 4.3% 4.1%
4.4%
4.9% 4.9%
5.6% 5.0%

#### **FUND MANAGER AWARDS**





#### RESPONSIBLE INVESTMENT



The Net Zero Asset Managers initiative



### **FUND INFORMATION**

A copy of the latest Prospectus and the KIID for each class (in English) upon which you should base your investment decision is available from Waystone Management (UK) Limited, the Fund's Authorised Corporate Director, (Authorised and Regulated by the Financial Conduct Authority) at <a href="https://www.waystone.com">www.waystone.com</a>.

#### Structure

Currency

Sub-fund of Trojan Investment Funds UK UCITS

#### Investment Manager Troy Asset Management Limited

33 Davies Street London W1K 4BP Tel: 020 7499 4030

Fax: 020 7491 2445 email: busdev@taml.co.uk

James Harries **Fund Manager** Assistant Fund Manager Tomasz Boniek

Launch Date 1 November 2016

£ Sterling

#### **Authorised Corporate Director**

Waystone Management (UK) Limited Tel: 0345 608 0950

#### **Dividend Ex Dates**

1 May, 1 August, 1 November, 1 February (final)

#### **Dividend Pay Dates**

30 June, 30 September, 31 December, 31 March (final)

#### Historic Dividend Yield

3.06% (O Inc shares)

#### Benchmarks

For more information on the benchmarks used please refer to the 'use of benchmarks' section in the fund information sheet, available from our website.

Waystone Transfer Agency Solutions (UK) Limited

#### Auditor

Ernst & Young LLP

#### Depositary

The Bank of New York Mellon (International) Limited

### Dealing

Daily at noon Tel: 0345 608 0950

GB00BD82KQ40 (O Inc), GB00BD82KP33 (O Acc) GB00BD82KV92 (S Inc), GB00BD82KT70 (S Acc)

### SEDOL

BD82KP3 (O Acc), BD82KQ4 (O Inc)

### Bloomberg

TGIFOAC\_LN (O Acc), TGIFOIN\_LN (O Inc)

### **Ongoing Charges**

'O' (ordinary) shares: 0.89% 'S' (charity) shares: 0.79%

"O" share class prices published daily in the FT





Please refer to Troy's Glossary of Investment terms here. Fund performance data provided is calculated net of fees with income reinvested unless stated otherwise. All performance and income data is in relation to the stated share class, performance of other share classes may differ. Past performance is not a guide to future performance. Overseas investments may be affected by movements in currency exchange rates. The value of an investment and any income from it may fall as well as rise and investors may get back less than they invested. The historic yield reflects distributions declared over the past twelve months as a percentage of the fund's price, as at the date shown. It does not include any preliminary charge and investors may be subject to tax on their distributions. Any reference to benchmarks are for comparative purposes only. Tax legislation and the levels of relief from taxation can change at any time. Any change in the tax status of a Fund or its ability to provide returns to its investors. The tax treatment of an investment, and any dividends received, will depend on the individual circumstances of the investor and may be subject to change in the future. The yield is not guaranteed and will fluctuate. Any objective will be treated as a target only and should not be considered as an assurance or guarantee of performance of the Fund or any part of it. The fund may use currency forward derivatives for the purpose of efficient portfolio management.

Neither the views nor the information contained within this document constitute investment advice or an offer to invest or to provide discretionary investment management.

Neither the views nor the information contained within this document constitute investment advice or an offer to invest or to provide discretionary investment management services and should not be used as the basis of any investment decision. Any decision to invest should be based on information contained in the prospectus, the relevant key investor information document and the latest report and accounts. The investment policy and process of the fund(s) may not be suitable for all investors. If you are in any doubt about whether the fund(s) is/are suitable for you, please contact a professional adviser. References to specific securities are included for the purposes of illustration only and should not be construed as a recommendation to buy or sell these securities. Although Troy Asset Management Limited considers the information included in this document to be reliable, no warranty is given as to its accuracy or completeness. The opinions expressed at the date of this document and, whilst the opinions stated are honestly held, they are not guarantees and should not be relied upon and may be subject to change without notice. Third party data is provided without warranty or liability and may belong to a third party.

The Fund is registered for distribution to the public in the UK but not in any other jurisdiction. The sub-funds are registered for distribution to professional investors only in Ireland.

The distribution of certain share classes of the sub-funds of Trojan Investment Funds ("Shares") in Switzerland is made exclusively to, and directed at, qualified investors ("Qualified Investors"), as defined in the Swiss Collective Investment Schemes Act of 23 June and the second its implementing ordinance. Qualified Investors can obtain a copy of the prospectus and the key information documents for Switzerland, the memorandum and articles of association, the latest annual and semi-annual report, and further information free of charge from the representative in Switzerland: Reyl & Cie Ltd, Rue du Rhône 4, CH-1204 Geneva, Switzerland, web: <a href="https://www.reyl.com">www.reyl.com</a>. The Swiss paying agent is: Reyl & Cie Ltd, Rue du Rhône 4, CH-1204 Geneva, Switzerland.

Certain sub-funds are registered in Singapore and the offer or invitation to subscribe for or purchase Shares in Singapore is an exempt offer made only: (i) to "institutional investors" (as defined in the Securities and Futures Act, pursuant to Section 304 of the Securities and Futures Act, Chapter 289 of Singapore, as amended or modified (the "SFA"); (ii) to "relevant persons" (as defined in Section 305(5) of the SFA) pursuant to Section 305(1) of the SFA, and where applicable, the conditions specified in Regulation 3 of the Securities and Futures (Classes of Investors) Regulations 2018; (iii) to persons who meet the requirements of an offer made pursuant to Section 305(2) of the SFA; or (iv) pursuant to, and in accordance with the conditions of, any other applicable exemption

Issued by Troy Asset Management Limited, 33 Davies Street, London W1K 4BP (registered in England & Wales No. 3930846). Registered office: 33 Davies Street, London W1K 4BP. Authorised and regulated by the Financial Conduct Authority (FRN: 195764) and registered with the U.S. Securities and Exchange Commission ("SEC") as an Investment Adviser (CRD: 319174). Registration with the SEC does not imply a certain level of skill or training. Any fund described in this document is neither available nor offered in the USA or to U.S. Persons.

© Troy Asset Management Ltd 2024.

