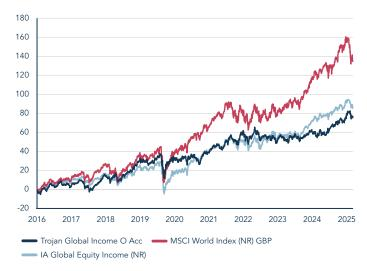


Trojan Global Income Fund

The investment objective of the Trojan Global Income Fund is to seek to achieve income with the potential for capital growth in the medium term (3 to 5 years). The Fund's investment policy is to invest at least 80% of its assets globally in equities and equity-related securities. It may also invest in government and public securities (such as sovereign debt and treasury bills), corporate bonds, real estate (via REITs), private equity, cash, cash equivalents (including money-market instruments) and deposits. Any comparisons against indices are for illustrative purposes only.

PERCENTAGE GROWTH FROM 01/11/2016 TO 31/03/2025



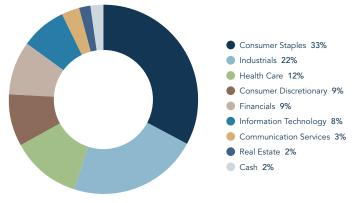
taml.co.uk YIELD* FUND SIZE

All data as at 31 March 2025

£540m

175.01p136.51p3.0%O' accumulation shares'O' income shares'O' income shares*D' accumulation shares'O' income shares*historic dividend yield

ASSET ALLOCATION



Source: Factset. Asset Allocation is subject to change.

Total Return to 31 March 2025		1/2016 Iaunch)3/2020 years		03/2022 years	31/03/2024 1 year		30/09/2024 6 months		
Trojan Global Income Fund O Acc	+7	+75.4%		+45.2%		+11.5%		+9.1%		+5.4%	
IA Global Equity Income (NR)	+8	+87.6%		+81.5%		+22.1%		+4.6%		+1.5%	
MSCI World Index (NR) GBP	+13	+134.8%		+102.9%		+27.0%		+4.8%		+1.9%	
Discrete Calendar Annual Returns	2016#	2017	2018	2019	2020	2021	2022	2023	2024	2025 YTD	
Trojan Global Income Fund O Acc	+0.6%	+8.7%	-1.0%	+21.0%	+2.3%	+16.7%	-1.1%	+1.4%	+8.7%	+2.7%	

PRICES

[#]Since Launch, 01 November 2016 Source: Lipper

Past performance is not a guide to future performance

March Commentary

Your Fund returned -3.2% during the month compared to -6.8% for the MSCI World Index (NR) GBP. Year to date the fund has returned 2.7% compared to -4.7% for the MSCI World Index NR (f).

Recent market action suggests we are seeing a changing of the guard, whereby many of the trends that have been in place for years are showing signs of shifting. The obvious catalyst is the disruptive influence of the new US regime, but one could argue this has been years in the making.

The inclusion of China into the global trading system in 2001 and the development of an integrated globalised economy under the auspices of the Pax Americana, led to a shift in manufacturing to lower cost areas, a restructuring towards services in the developed world and the relative rise of China. While this may have been desirable from an economic point of view, by optimising the ability of economies and companies to pursue their comparative advantage, it has created imbalances and societal pressures. This dynamic was worsened by policymakers reducing interest rates to 0% and deploying Quantitative Easing (QE) which pushed up asset prices (for those with assets). The effect has been to denude the relative living standards of the least well off. It is into this despondency that President Trump is tapping.

The new U.S. administration campaigned on a mandate of disrupting the status quo: geopolitically (via the threatened breakdown of the rules-based

system of post-war international relations including the fraying of NATO), economically (through challenging the desirability of globalisation with the resurrection of protectionism via tariffs), and in currencies (where having the dollar as the world's reserve currency is no longer seen as an exorbitant privilege but rather as a burden to the U.S.). Each marks a seismic shift of direction if seen through to conclusion.

Valuations in the US market are stretched in absolute terms and relative to government bond markets at a time of economic and policy uncertainty. With the US now c.70% of the global index and the Magnificent 7 c. 35% of that, the pain of such a reversal could be material to both investors and the economy.

Given this context, our expectation is that the combination of value and quality in the portfolio should protect investors' capital and continue to deliver reliable income growth. Further, we are beginning to see some long-desired companies come down to valuation levels giving us the opportunity to invest. This would allow us to both limit drawdowns relative to the broader market whilst introducing some higher quality, faster growing new ideas into the portfolio without reducing the income we produce. Unwelcome though the current uncertainty may be, it is likely to contain the seeds of opportunity for the patient investor.

1



RETURN VS VOLATILITY SINCE LAUNCH (01/11/2016)



Source: Lipper

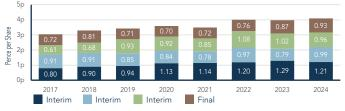
RISK ANALYSIS

Risk analysis since launch (01/11/2016)	Trojan Global Income O Acc	IA Global Equity Income (NR)	MSCI World Index NR (£)
Total Return	+75.4%	+87.6%	+134.8%
Max Drawdown ¹	-18.7%	-26.6%	-26.1%
Best Month	+6.8%	+11.1%	+9.2%
Worst Month	-6.5%	-11.5%	-10.6%
Positive Months	+64.0%	+64.0%	+65.0%
Annualised Volatility ²	+9.4%	+10.5%	+12.2%

¹ Measures the worst investment period

² Measured by standard deviation of annual returns Source: Lipper Past performance is not a guide to future performance

DIVIDEND TRACK RECORD SINCE 1 NOVEMBER 2016



Past performance is not a guide to future performance

FUND INFORMATION

A copy of the latest Prospectus and the KIID for each class (in English) upon which you should base your investment decision is available from Waystone Management (UK) Limited, the Fund's Authorised Corporate Director, (Authorised and Regulated by the Financial Conduct Authority) at www.waystone.com.

Structure Sub-fund of Trojan Investment Funds UK UCITS				
Investment Manager				
Troy Asset Management Limi	ted			
33 Davies Street				
London W1K 4BP				
Tel: 020 7499 4030				
Fax: 020 7491 2445				
email: busdev@taml.co.uk				
Fund Manager	James Harries			
Assistant Fund Manager	Tomasz Boniek			
Currency	£ Sterling			
Launch Date	1 November 2016			

Authorised Corporate Director Waystone Management (UK) Limited Tel: 0345 608 0950

Dividend Ex Dates

1 May, 1 August, 1 November, 1 February (final)

Dividend Pay Dates

30 June, 30 September, 31 December, 31 March (final)

Historic Dividend Yield 2.99% (O Inc shares)

Benchmarks

For more information on the benchmarks used please refer to the 'use of benchmarks' section in the fund information sheet, available from our website.

Registrar

Waystone Transfer Agency Solutions (UK) Limited

Auditor Ernst & Young LLP

Depositary

The Bank of New York Mellon (International) Limited

TOP 10 HOLDINGS

Paychex	6.0%
Philip Morris	5.8%
CME Group	5.5%
British American Tobacco	5.4%
Reckitt Benckiser	4.6%
ADP	4.3%
Amadeus IT	4.0%
Novartis	3.9%
PepsiCo	3.7%
Microsoft	3.7%
Total Top 10	47.0%
21 Other Equity holdings	51.4%
Cash	1.6%
TOTAL	100.0%

Source: Factset. Holdings subject to change.

FUND MANAGER AWARDS



RESPONSIBLE INVESTMENT







Tel: 0345 608 0950

ISINs

Principles for

Responsible

Investment

GB00BD82KQ40 (O Inc), GB00BD82KP33 (O Acc) GB00BD82KV92 (S Inc), GB00BD82KT70 (S Acc)

SEDOL

BD82KP3 (O Acc), BD82KQ4 (O Inc)

Bloomberg TGIFOAC_LN (O Acc), TGIFOIN_LN (O Inc)

Ongoing Charges		
'O' (ordinary) shares:	0.89%	
'S' (charity) shares:	0.79%	

Pricing

"O" share class prices published daily in the FT



Important Information

Please refer to Troy's Glossary of Investment terms here. Fund performance data provided is calculated net of fees with income reinvested unless stated otherwise. All performance and income data is in relation to the stated share class, performance of other share classes may differ. Past performance is not a guide to future performance. Overseas investments may be affected by movements in currency exchange rates. The value of an investment and any income from it may fall as well as rise and investors may get back less than they invested. The historic yield reflects distributions declared over the past twelve months as a percentage of the fund's price, as at the date shown. It does not include any preliminary charge and investors may be subject to tax on their distributions. Any reference to benchmarks are for comparative purposes only. Tax legislation and the levels of relief from taxation can change at any time. Any change in the tax status of a Fund or in tax legislation could affect the value of the investments held by the Fund or its ability to provide returns to its investors. The tax treatment of an investment, and any dividends received, will depend on the individual circumstances of the investor and may be subject to change in the fund or any part of it. The fund may use currency forward derivatives for the purpose of efficient portfolio management. Information on the risks of an investment in the fund can be found in the Prospectus.

Neither the views nor the information contained within this document constitute investment advice or an offer to invest or to provide discretionary investment management services and should not be used as the basis of any investment decision. Any decision to invest should be based on information contained in the prospectus, the relevant key investor information document and the latest report and accounts. The investment policy and process of the fund(s) may not be suitable for all investors. If you are in any doubt about whether the fund(s) is/are suitable for you, please contact a professional adviser. References to specific securities are included for the purposes of illustration only and should not be construed as a recommendation to buy or sell these securities. Although Troy Asset Management Limited considers the information included in this document to be reliable, no warranty is given as to its accuracy or completeness. The opinions expressed are expressed are the date of this document and, whilst the opinions stated are honestly held, they are not guarantees and should not be relied upon and may be subject to change without notice. Third party data is provided upon and may be subject to change without notice. provided without warranty or liability and may belong to a third party

The Fund is registered for distribution to the public in the UK but not in any other jurisdiction. The sub-funds are registered for distribution to professional investors only in Ireland.

This is an advertising document, the distribution offering of certain share classes of the sub-funds of Trojan Investment Funds ("Shares") in Switzerland is made exclusively to, and directed at, qualified investors ("Qualified Investors") within the meaning of Art. 10 para. 3 and 3ter CISA. Qualified Investors can obtain the relevant documents of the fund as well as the annual report may be obtained free of charge from the representative. In Switzerland, the representative and the paying agent is REYL & Cie Ltd, Rue du Rhône 4, CH-1204 Geneva, web:www.reyl.com.

Certain sub-funds are registered in Singapore and the offer or invitation to subscribe for or purchase Shares in Singapore is an exempt offer made only: (i) to ""institutional investors" (as defined in the Securities and Futures Act, pursuant to Section 304 of the Securities and Futures Act, Chapter 289 of Singapore, as amended or modified (the ""SFA""); (ii) to ""relevant persons"" (as defined in Section 305(5) of the SFA) pursuant to Section 305(1) of the SFA, and where applicable, the conditions specified in Regulation 3 of the Securities and Futures (Classes of Investors) Regulations 2018; (iii) to persons who meet the requirements of an offer made pursuant to Section 305(2) of the SFA; or (iv) pursuant to, and in accordance with the conditions of, any other applicable exemption provisions of the SFA.

All references to FTSE indices or data used in this presentation is @ FTSE International Limited ("FTSE") 2025. 'FTSE @' is a trade mark of the London Stock Exchange Group companies and is used by FTSE under licence.

Issued by Troy Asset Management Limited, 33 Davies Street, London W1K 4BP (registered in England & Wales No. 3930846). Registered office: 33 Davies Street, London W1K 4BP. Authorised and regulated by the Financial Conduct Authority (FRN: 195764) and registered with the U.S. Securities and Exchange Commission ("SEC") as an Investment Adviser (CRD: 319174). Registration with the SEC does not imply a certain level of skill or training. Any fund described in this document is neither available nor offered in the USA or to U.S. Persons. © Troy Asset Management Ltd 2025.