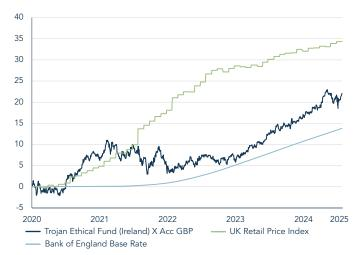


Trojan Ethical Fund (Ireland)

The investment objective of the Trojan Ethical Fund (Ireland) is to provide capital growth (net of fees), ahead of inflation (UK Retail Price Index), over the longer term (5 to 7 years). Its investment policy is to invest across a broad range of asset classes. Whilst asset allocation will vary, in general, the investment universe will comprise high-quality, developed market equities, developed market government bonds, gold related investments, cash and money market instruments (such as treasury bills). The portfolio will be constructed with input from both top-down analysis (looking at an economy as a whole) and bottom-up analysis (study of individual securities). The Fund will invest in accordance with the parameters of its Ethical Exclusion Criteria.

PERCENTAGE GROWTH FROM 07/10/2020 TO 30/04/2025

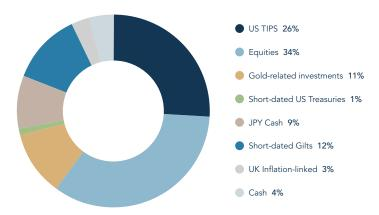


1.2272 USD X Acc 1.1997 USD X Inc

Marketing Communication All data as at 30 April 2025 . taml.co.uk

PRICES		FUND SIZE
1.1424 EUR X Acc	1.1183 EUR X Inc	£16m
1.2207 GBP X Acc	1.1967 GBP X Inc	

ASSET ALLOCATION



Source: Factset. Asset Allocation is subject to change.

Total Return to 30 April 2025	07/10/20 Since Launch		30/04/22 3 year	30/04/24 1 year		31/10/24 6 months	
Trojan Ethical Fund (Ireland) X Acc GBP	+22.1%		+11.4%	+8.0%		+3.8%	
Trojan Ethical Fund (Ireland) X Acc USD ¹	+22.7%		+12.0%	+7.9%		+3.6%	
Trojan Ethical Fund (Ireland) X Acc EUR ¹	+14.3%		+5.8%	+6.1%		+2.8%	
Bank of England Base Rate	+13.8%		+13.5%	+5.1%		+2.4%	
UK Retail Price Index	+34.3%		+18.1%	+2.7%		+1.2%	
Discrete Calendar Annual Returns	2020*	2021	2022	2023	2024	2025 YTD	
Trojan Ethical Fund (Ireland) X Acc GBP	-0.8%	+10.0%	-4.9%	+4.9%	+8.1%	+2.8%	
Trojan Ethical Fund (Ireland) X Acc USD ¹	-0.8%	+10.1%	-4.6%	+5.2%	+8.0%	+2.7%	
Trojan Ethical Fund (Ireland) X Acc EUR ¹	-0.9%	+8.9%	-6.5%	+3.2%	+6.4%	+2.2%	

Source: Lipper

*from 7 October 2020

Past performance is not a guide to future performance.

¹ Hedged. Differences in interest rates may contribute to differences in performance between share classes.

April Commentary

Your Fund (X Acc GBP) returned +0.7% during the month.

The modest returns of the Fund and the FTSE All-Share belie the volatility that shook markets during April. Intra month, the FTSE All-Share saw a drawdown of -10% at worst in April, compared to -1.9% for the Fund (Source: Bloomberg).

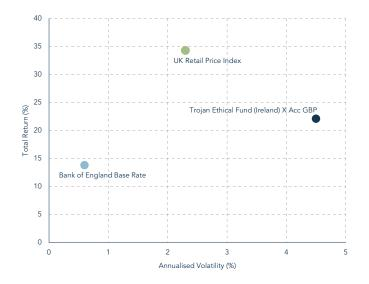
The trigger for markets to fall was the unprecedented tariffs announced on so-called 'Liberation Day' on 2nd April. The hardline stance on trade shocked markets that appeared to have largely assumed Trump was bluffing when he said "Tariff is the most beautiful word in the dictionary". Markets appear not to agree and the dollar, Treasury bonds and US equities all swiftly fell. The days that followed included a series of back-and-forth announcements on exemptions, partial suspension and threats to replace the Federal Reserve Chair that only served to exacerbate uncertainty.

Looking through the noise, there are likely to be longer-term impacts. The most immediate is that the tariff burden has risen to a level that is likely to trigger a recession if sustained. Whilst we seek to avoid precise economic forecasts, we are cognisant of the growing risks to the economy. Longer-term, the price reactions of both currencies and bonds are potentially indicative of lasting change. As equities fell, so did the dollar and long-dated US Treasuries, with the 10-year yield reaching 4.5%. These moves suggest that aggressive trade actions against allies have damaged the safe-haven status of US assets. Our view is that this has the potential to sustain as the US's credibility is undermined.

Amongst the falls in equities, there are select opportunities in some high-quality businesses. We added c.4% to equities during the month in the knowledge that there may well be further downside in markets, but that we should be incrementally more positive as equity valuations fall. The rapidly changing US environment also requires us to consider whether the US dollar and Treasuries will continue to offer the protection needed for our investors. As discussed in the latest Investment Report, we have reduced our net dollar exposure from ~23% to 10% and our inflation-linked bond duration to 2.4 years. We have also added a 9% Japanese Yen holding, which is a currency that we expect to act as a safe haven should the macro environment deteriorate further.



RETURN VS VOLATILITY SINCE LAUNCH (07/10/2020)



Source: Lipper

RISK ANALYSIS

Risk analysis since launch (07/10/20)	Trojan Ethical Fund (Ireland) X Acc GBP
Total Return	+22.1%
Max Drawdown ²	-7.2%
Best Month	+3.6%
Worst Month	-2.9%
Positive Months	+64.8%
Annualised Volatility ³	+4.5%

² Measures the worst investment period

³ Measured by standard deviation of annual returns

Source: Lipper Past performance is not a guide to future performance

FUND INFORMATION

A copy of the latest Prospectus (in English) and the KIIDs / KIDs for each class (in English) upon which you should base your investment decision, is available from Waystone Fund Administrators (IE) Limited, the Fund's Administrator and Registrar (Authorised and Regulated by the Central Bank of Ireland) on (+353) 1 400 5300.

For more information on the benchmarks used please

refer to the 'use of benchmarks' section in the fund

The Bank of New York Mellon SA/NV, Dublin branch

information sheet, available from our website

Waystone Fund Administrators (IE) Limited

Dividend Ex Dates

Dividend Pay Dates

('X' Inc GBP shares) 1.72%

Dividend Yield

Benchmarks

Registrar

Auditor

Grant Thornton

Depositary

1 August (interim), 1 February (final)

30 September (interim), 31 March (final)

St	trι	ıctı	ıre	
~		~		

Sub-fund of Trojan Funds (Ireland) plc
UCITS authorised by the Central Bank of Ireland

Investment Manager Troy Asset Management Limited

33 Davies Street London W1K 4BP Tel: 020 7499 4030 Fax: 020 7491 2445 email: busdev@taml.co.uk

Fund Manager	Charlotte Yonge		
Currency *Hedged shareclass	£ Sterling, \$ US Dollar*, € Euro*, \$ SGD*		
Launch Date	7 October 2020		

Administrator

Waystone Fund Administrators (IE) Limited Tel: (+353) 1 400 5300

TOP 10 HOLDINGS

(EXCLUDING GOVERNMENT BONDS)

Invesco Physical Gold	6.7%
Alphabet	4.2%
Royal Mint Physical Gold	4.1%
Unilever	3.7%
Visa	3.3%
Nestlé	3.1%
L'Oreal	2.9%
Adobe	2.7%
Agilent Technologies	2.2%
VeriSign	2.2%
Total Top 10	35.0%
8 Other Equity holdings	9.4%
US TIPS	26.1%
Short-dated Gilts	12.4%
JPY Cash	8.8%
UK Inflation-linked	3.0%
Short-dated US Treasuries	1.1%
Cash	4.2%
TOTAL	100.0%
Courses Francisk (Coldinary subfrancisk) shares	

Source: Factset. Holdings subject to change.

FUND MANAGER AWARDS



RESPONSIBLE INVESTMENT





Dealing Daily at 11am UK Tel: (+353) 1 400 5300

> Minimum Investment £ Sterling, \$ US Dollar, € Euro, \$ SGD 1,000

Bloomberg

TROEXGA_ID (X Acc GBP), TROEXGI_ID (X Inc GBP)

ISINs

IE00BMC49P13 (GBP X Inc), IE00BMC49N98 (GBP X Acc) IE00BMC49T50 (USD X Inc), IE00BMC49S44 (USD X Acc) IE00BMC49M81 (EUR X Inc), IE00BMC49L74 (EUR X Acc) IE00BMC49R37 (SGD X Inc), IE00BMC49Q20 (SGD X Acc)

Ongoing Charges (capped) 'X' shares: 1.00%



Important Information

Please refer to Troy's Glossary of Investment terms here. Fund performance data provided is calculated net of fees with income reinvested unless stated otherwise. All performance and income data is in relation to the stated share class, performance of other share classes may differ. Past performance is not a guide to future performance. Overseas investments may be affected by movements in currency exchange rates. The value of an investment and any income from it may fall as well as rise and investors may get back less than they invested. The historic dividend yield reflects distributions declared over the past twelve months as a percentage of the fund's price, as at the date shown. The yield is not guaranteed and will fluctuate. It does not include any preliminary charge and investors may be subject to tax on their distributions. The UK Retail Prices Index (RPI) is a target benchmark for the fund as the Fund aims to achieve a return (the money made or lost on an investment) that is above the rate of inflation, reference to other benchmarks are for comparative purposes only. Tax legislation and the levels of relief from taxation can change at any time. Any change in the tax status of a Fund or in tax legislation could affect the value of the investments held by the Fund or its ability to provide returns to its investors. The tax treatment of an investment, and any dividends received, will depend on the individual circumstances of the investment and be subject to change in the future. There is no guarantee that the objective of the investment will be met. The Fund may use currency forward derivatives for the purpose of efficient portfolio management. The UK RPI figures shown are a combination of the actual rate of RPI, as calculated by the Office of National Statistics, and estimates for the previous month. This is a marketing communication. Information on the risks of an investment in the fund can be found in the Prospectus.

Neither the views nor the information contained within this document constitute investment advice or an offer to invest or to provide discretionary investment management services and should not Neither the views nor the information contained within this document constitute investment advice or an offer to invest or to provide discretionary investment management services and should not be used as the basis of any investment decision to invest should be based on information contained in the prospectus, the relevant key investment decision to invest should be based on information contained in the prospectus, the relevant key investment management services and should not a professional adviser. References to specific securities are included for the purposes of illustration only and should not be construed as a recommendation to buy or sell these securities. Although Troy Asset Management Limited considers the information included in this document to be reliable, no warranty is given as to its accuracy or completeness. The opinions expressed are expressed at the date of this document and, whilst the opinions stated are honestly held, they are not guarantees and should not be relied upon and may be subject to change without notice. Third party data is provided without warranty or liability and may belong to a third party. In line with the Fund's prospectus, the Fund is authorised to invest in transferable securities and money market instruments issued or guaranteed by an EEA state, one or more local authorities, a third county, or a public international body to which one or more EEA states belong. The Investment Manager would only consider investing more than 35% of the Fund's assets in UK or US government issued transferable securities or approved money market instruments.

In the second of guaranteed by an EEA state, one of mole for a durbinities, a time counter instance international body to which one of mole fEA states belong. The investment wanager would only consider investing more than 33% of the Fund's assets in UK or US government issued transferable securities or approved money market instruments. This document relates to one or more sub-funds of Trojan Funds (Ireland) plc (the "Funds"). Trojan Funds (Ireland) are registered for distribution in Austria (certain share classes only), Switzerland and the UK. Certain share classes only), Seria reland, Italy (for institutional investors only). Spain cleratin share classes only), Switzerland and the UK. Certain share classes of the Trojan Fund (Ireland) are registered for distribution in Ireland, Belgium (certain share classes only). Trojan Ethical Fund (Ireland), Trojan Global Equity Fund (Ireland) and the UK. Certain share classes only). Netherlands (certain share classes only). Spain (certain share classes only). Singapore (for institutional investors only). Switzerland and the UK. Please note that the Funds are not available for public offering in Belgium. For further information on the relevant share classes only). Singapore (for institutional investors only). Switzerland and the UK. Please note that the Funds are not available for public offering in Belgium. For further information on the relevant share classes only). Singapore (for institutional investors only). Switzerland and the UK. Please note that the second in other alternation of the relevant key information document(s) which are also available in German, Justria (Luxembourg, Netherlands, Italy, Spain and Portugal may ofter an also available in German, Justria (Luxembourg, Netherlands, Italy, Spain and Portugal may classes in UA. Spain and Portugal is Zeidler Legal Process Outsourcing Ltd, South Point, Herbert House, Harmony Row, Dublin 2, Ireland. The Funds' facilities agent in Austria is Erste Bank der oesterreichischen Sparkassen AG, Am Belvedere 1, 1100 Vienna

This fund not based in the UK and is not subject to UK sustainable investment labelling and disclosure requirements.

Morningstar logo (© 2025 Morningstar, Inc. All rights reserved.) contained herein: (1) is proprietary to Morningstar and/or its content providers; (2) may not be copied or distributed; and (3) is not warranted to be accurate, complete or timely. Neither Morningstar nor its content providers are responsible for any damages or losses arising from any use of this information.

Issued by Troy Asset Management Limited (registered in England & Wales No. 3930846). Registered office: 33 Davies Street, London W1K 4BP. Authorised and regulated by the Financial Conduct Authority (FRN: 195764) and registered with the U.S. Securities and Exchange Commission ("SEC") as an Investment Adviser (CRD: 319174). Registration with the SEC does not imply a certain level of skill or training. Any fund described in this document is neither available nor offered in the USA or to U.S. Persons.

© Troy Asset Management Limited 2025